Find the Latest News and Operational Information in the Provider Library

Use this guide to access the library content you need

How to access the Provider Library OPTION 1

Use the simple steps below to access the library.

- 1 Log in to provider.healthnet.com.
- 2 From the home page, scroll to the bottom and select the *Provider Library* tile.

OPTION 2

Go directly to the library at providerlibrary.healthnetcalifornia.com.

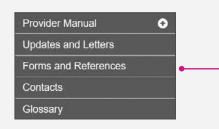


Questions?


For questions regarding the Provider Library and operations manual, email provider.communications@healthnet.com.


What you'll see in the Provider Library

• The library includes: —



- All lines of business information can be accessed in the same place.
- In the operations manuals, the Benefits page is **alphabetized.**

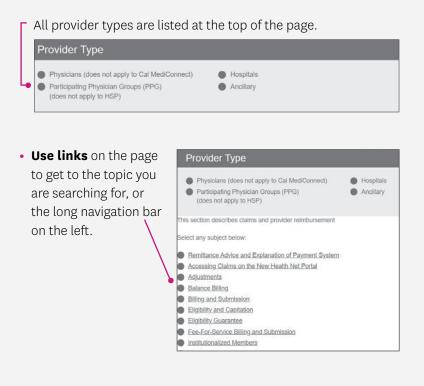




health net


Choose a Line of Business:
Medi-Cal
Medicare Advantage
EPO
нмо
HSP
Cal MediConnect
РРО
Prison Health Care Provider Network

(continued)



• Where available, **accordions** allow you to view all content on





Need to search for something?

Search the entire library and all lines of business by using the **search function** at the top right corner.



or, search just the page you are on.

1 Select *Ctrl* and *F* at the same time.

2 Type in words to search for.

3 Select Enter.

Health Net Community Solutions, Inc. is a subsidiary of Health Net, LLC and Centene Corporation. Health Net is a registered service mark of Health Net, LLC. All other identified trademarks/service marks remain the property of their respective companies. All rights reserved.